IBIMA Publishing

Journal of Internet Social Networking and Virtual Communities http://www.ibimapublishing.com/journals/JISNVC/jisnvc.html Vol. 2015 (2015), Article ID 839277, 7 Pages DOI: 10.5171/2015.839277



Research Article

Company's Image Evaluation in Online Social Networks

Camelia Delcea¹, Ioana-Alexandra Bradea² and Ramona-Mihaela Paun³

^{1.3}The Bucharest University of Economics, Bucharest, Romania ²Ramona-Mihaela Paun, Webster University, Bangkok, Thailand

Correspondence should be addressed to:

Received date: 22 September 2014; Accepted date: 21 December 2014; Published date: 17 December 2015

Copyright © 2015. Camelia Delcea, Ioana-Alexandra Bradea and Ramona-Mihaela Paun. Distributed under Creative Commons CC-BY 4.0

Abstract:

Once with the appearance and rapid development of the Web 2.0 technologies, the online social networks have gained their place in their users' everyday life and decisions. The online environment has become the meeting point for people from all over the world, changing information at a glance on all life aspects. In this context, the company's image can be a trigger for influencing buyers' behaviours, the image being strongly related to what is actually happening in the online environment, where individuals are actively engaging in online conversations. Being aware of the power and influence they can get from online social networks, the companies have adapted their marketing strategies to the online environments, in order to create, protect, maintain or alter an image held by an audience. In this context, companies' image can be affected by the information that is passing daily through the online environment. Therefore, using one of the newly developed theories in the field of artificial intelligence, namely the grey systems theory, company's image evaluation has been shaped in the online context.

Keywords: image, non-financial performance, online social networks, grey systems, decisions.

Introduction

The collective desire to take part in a community has been emphasized more in the last decade due to the emergence of the World Wide Web and to the increasingly number of social software, which have granted the appearance of a countless virtual online communities. [13] Depending on the user, the online personal network can take different shapes, having different network characteristics. (Figure 1)

Therefore, the online environment has become the meeting point for people from all over the world, changing information at a glance on all life aspects. Recent studies [7] have shown that the information shared through the OSN is a conscious act, people deliberately deciding what information to share in term of importance for its own image across the network or for the people that might be interested in. From this point of view, the ONS users are sharing, in general, things they value or things that seem valuable to other people in their network. Xu et al. [19] are underlying the

Cite this Article as: Camelia Delcea, Ioana-Alexandra Bradea and Ramona-Mihaela Paun (2015), "Company's Image Evaluation in Online Social Networks", Journal of Internet Social Networking and Virtual, Vol. 2015 (2015), Article ID 839277, DOI: 10.5171/2015.839277

fact that 65% users used online reviews for product purchase decision-making, while 86% of them are saying that other customers' reviews are extremely or very important when making a decision.

In this context, the company's image can be a trigger for influencing buyers behaviours [5, 17], the image being strongly related to what is actually happening in the online environment, where individuals are actively engaging in online conversations. Being aware of the power and influence they can get from OSN, the companies have adapted their marketing strategies to the online environments, in order to create, protect, maintain or alter an image held by an audience. The motivations that have conducted to this type of strategies, also called impression management, were diverse, depending on each company's marketing strategy. Among the impression management techniques, five are most prominent [12]:

- integration: behaviours used by

companies to make them look more attractive to an audience;

- intimidation: behaviours presenting the companies as powerful as dangerous, which can make harm to individuals;
- organizational promotion: behaviours showing that the company is very effective, successful and competent;
- exemplification: behaviours used by a company to underline its social responsibility and involvement in moral projects;
- supplication: behaviour that sustains an image of dependency and vulnerability in soliciting assistance from others.

Among the five techniques, only four of them have been proven to have a partial direct positive relationship with a company's financial performance, exemplification having a very low quantifiable effect. [12]

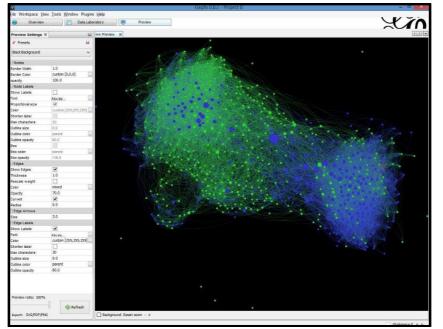


Figure 1: A personal network visualization using Gephi 0.8.2

But as the financial performance can be influenced by the non-financial performance, the present is trying to shape the relationship between the activities and influences in OSN on companies image, mainly due to the fact that image is one of the non-financial performance

Camelia Delcea, Ioana-Alexandra Bradea and Ramona-Mihaela Paun (2015), Journal of Internet Social Networking and Virtual, DOI: 10.5171/2015.839277

triggers, strictly related to company's future evolution. [3]

Therefore, a case study is proposed in section 3 in order to determine the incidence of the OSN activity and participation on a user's opinion about a certain company. The grey systems theory will be used in shaping these relations as it has been widely applied in applications involving a high degree of uncertainty.

Grey Analysis

The incidence analysis is a central method in the grey systems theory and it is one of the most employed techniques when dealing with uncertain situations. Over the time, there have been created a series of incidence degree, among which it can be mentioned: the degree of grey B mode incidence [15], the degree of grey C mode incidence [16], the degree of grey T mode incidence [14], the synthetic degree of grey incidence [10], the local degree of grey incidence [18], the Gini degree of grey incidence [11], grey distance incidence degree [9], Deng's degree of grey incidence [6] etc.

The Deng's degree of grey incidence will be used in the analysis conducted in section 3 due to its easiness of use and demonstrated practical applicability. Considering the following [6]:

A sequence of systems' characteristics: $X_0 = (x_{1,0}, x_{2,0}, \dots, x_{t,0})$

A number of relevant factors sequences for this system, given by: $X_j = (x_{1,j}, x_{2,j}, \dots, x_{t,j})$

where: = 1, 2, ..., n, t = the period of time and n= the considered variables and: $x_{k,i} > 0, k =$ 1, ..., *t*;

The calculated values of the incidence degree of a relevant factors sequence on its main characteristics will be noted as: $\gamma(X_0, X_i)$.

Deng's degree of grey incidence [6] is calculated as follows:

$$\gamma(X_0, X_j) = \frac{1}{t} \sum_{k=1}^{\iota} \gamma(\mathbf{x}_{k,0}, \mathbf{x}_{k,j})$$

$$\gamma(\mathbf{x}_{k,0}, \mathbf{x}_{k,j}) = \frac{\min_{k} \min_{j} |\mathbf{x}_{k,0} - \mathbf{x}_{k,j}| + \rho \max_{k} \max_{j} |\mathbf{x}_{k,0} - \mathbf{x}_{k,j}|}{|\mathbf{x}_{k,0} - \mathbf{x}_{k,j}| + \rho \max_{k} \max_{j} |\mathbf{x}_{k,0} - \mathbf{x}_{k,j}|}$$

with:
$$\rho \epsilon(0, 1)$$

In the next section, Deng's degree of incidence will be used for establishing the influence of the grey online social networks on company's image.

Case Study

The case study was conducted to a 258 respondents, having the age between 18 and 41 years old. Among them, 98.40% are members on the online social networks, while the rest of have never been a part of this kind of networks, which reduced our sample to 254 valid respondents. Among these, 90.94% have seen a commercial in the social media in the last year or have seen and participated to a discussion related to a company's product/ service.

It was interesting to know how open the consumers are to the discussions initiated in online social networks and, for this, they have been asked to point out how often they read or actively take part on these discussions. The answers have been structured though a 4 point scale: never. sometimes. often and always and they are: 2.44% never, 26.83% sometimes, 51.22% often and 19.51% always.

Another question was trying to find out if the online social networks users are paying more attention to the online discussion related to the products/ services they are frequently using. The respondents' answers showed that 82.49% of them are attentive to this kind of information.

Therefore, for shaping the relationship between the OSN and a company's image, four variables have been considered: company's image (CI), users' social influence on OSN (USI), organizational promotion in OSN (OP), perceived image in OSN (PI).

These variables have been measured using a 5-

where:

Camelia Delcea, Ioana-Alexandra Bradea and Ramona-Mihaela Paun (2015), Journal of Internet Social Networking and Virtual, DOI: 10.5171/2015.839277

point Likert scale. First of all, the respondents were asked to think about a company whose products/ services are in their interest area and to answer to a series of questions regarding that company and their activity on OSN using a 5-point evaluation scale (1 - strongly disagree; 2 - disagree; 3 - undecided;4 - agree;5 - strongly agree), as in the following [1,2,4,8, 17,19]:

- Company's image (CI):
- Emotional appeal (EA): I have a good opinion about that company;
- Products and services (PS):
- The company is offering high quality products/services (PS1);
- The company is offering products/ services that are good value for money (PS2).

• Leadership and vision (LV): The company recognizes and take advantage of market opportunities.

- Organizational promotion in OSN (OP):
- Active advertising (AA): The company is actively advertising its products/services

in OSN;

• Active involvement (AI): I am constantly receiving updates and information about that company's products/services.

• Users' social influence on OSN (USI): measured through the number of direct contacts in OSN who have adopted/used the products/services of that company divided by the number of direct contacts that the respondent is having on ONS.

Perceived image in OSN (PI):

• Friends' opinion (FO): My friends will be impressed if I own/buy that company's products/ services;

• Media image (MI): The company gets mainly positive coverage in media;

• Sense of achievement (SA): I would feel a sense of achievement to having that company's products/ services

The figure 2 in the following is picturing the considered constructions.

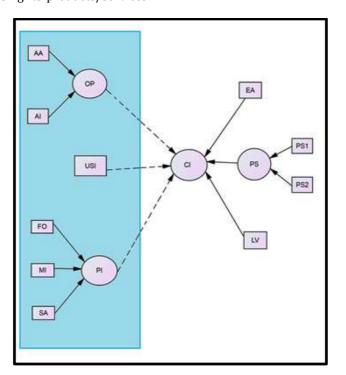


Figure 2: The analysed construction

Camelia Delcea, Ioana-Alexandra Bradea and Ramona-Mihaela Paun (2015), Journal of Internet Social Networking and Virtual, DOI: 10.5171/2015.839277

Using the GSTMS 6.0. Software, the Deng's degree of grey incidence have been computed

(Figure 3) and the results are presented in Figure 4.

		Grey System Theo	ory Modeling Softwa	re 6.0	- 5	
Grey sequence generation	📷 Grey incidence analysi	s 🛛 🖁 Grey cluster analysis	🝌 Grey prediction mod	lel 🗳 Grey decision-making anal	ysis 💼 About 🚫 Exit	
Function>>Grey Inciden	ce Analysis>>Deng's degre	ee of incidence>>				
Enter data directly in the fol Data come from E	lowing Textboxes (When there	are only the sequences,	come from an Excel file	oftware en\Grey Modeling Software	Data Innut File 7 Gravincida	100
		1. 1	- 22. (4. 1212) (242.12 4.124 (4. 121, 4.1, 4.1, 4.1, 4.1, 4.1, 4.1, 4.1, 4.	алан наасына салар жана ассын салар	nis bestanda - bestan - ametelarendar filoti	< >
Area of Setting distingui Distinguishing Coefficien The precision of result		ion fter the decimal point)	Area of the model form $\gamma (x_0(k), x_i(k), x_$	$\begin{aligned} \frac{\mathrm{da}}{(k)} &= \frac{\min_{k} \min_{k} x_{0}(k) - x_{i}(k) }{ x_{0}(k) - x_{i}(k) + \xi n} \\ & (k)) &= \frac{1}{n} \sum_{k=1}^{n} \gamma \left(x_{0}(k), x_{i} \right) \end{aligned}$	$ \begin{array}{c} +\xi \max_{k} \max_{k} x_{0}(k) - x_{i}(k) \\ \max_{k} \max_{k} x_{0}(k) - x_{k}(k) \\ (k) \end{pmatrix} $:)
	Calculat	e>>>	Reset >>	Close me >>		
Area of calculation process Generally speaking, t and other sequences		characteristic sequence, ion is as following :		deng's degree of incidens bet	28 - C	•
1.2500 1.0000 1.0000	1.0000 0.5000 1.0000	0.5000 0.5000 0.7500 0.5 0.5000 1.2500 1.2500 1.2	000 0.7500 0.5000 1. 000 1.2500 0.5000 0. 500 0.5000 1.2500 0.	2500 0.7500 0.7500 0.7500 0. 5000 0.5000 1.2500 0.5000 1. 5000 1.2500 0.5000 0.5000 0.	5000 0.5000 0.7500 2500 0.5000 1.2500 7500 0.7500 1.2500	
0.5000 0.5000 0.7500	0.5000 1.2500 0.2500	0.2500 0.2500 0.5000 0.5 1.2500 0.2500 1.2500 0.2	500 1.2500 1.2500 0.	2500 0.2500 1.0000 0.5000 0. 5000 0.2500 0.5000 1.2500 0.	5000 0.5000 0.2500	•

Figure 3: The Deng's degree of grey incidence

The computed values of Deng's degree among perceived image in OSN and company's image is 0.802 showing a strong relation between the

image created by an user in online social networks and the company's image. (Figure 4)

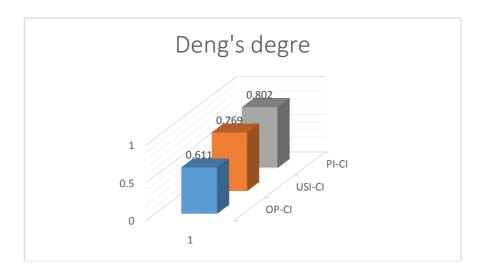


Figure 4: Deng's degree of grey incidence

Camelia Delcea, Ioana-Alexandra Bradea and Ramona-Mihaela Paun (2015), Journal of Internet Social Networking and Virtual, DOI: 10.5171/2015.839277

Also, the degree of incidence between users' social influence and a company's image is also picturing a close relation: the user's opinion on a certain company is related to the number of user's direct contacts that have adopted the company's product/service. On the other hand, less related, in this case, are the company's efforts on reaching its possible customers, both through advertising and updates, as the degree of incidence to OP-CR is closely to 0.6, lower than the values obtained in the other two cases.

Concluding Remarks

With the appearance and development of the new Web 2.0 technologies, the ONS have become part of our every-day life, being a proper environment for spreading the information and knowledge with people from all around the world.

In this context, the present paper aims to shape the relation between users' activity in the online environment and their opinion of a company measured through its image. For this, a case study has been employed and a grey incidence analysis has been conducted among the four considered variables. The results have been concluding: the company's image is related to all three constructions: the users' social influence, the organizational promotion and the perceived image in OSN. Among these, the perceive image has the strongest relation with users' opinion about a company's image, which can be useful in the impression management process.

As further work, the company's image and image will be putted into connection with the users' actual buying decisions, determining to which extent the investment on increasing a firm's image can have visible and sustainable effects on its sales.

Acknowledgments:

This paper was cofinanced from the European Social Fund through Sectorial Operational Programme Human Resources Development 2007-2013, project number POSDRU/159/1.5/S/134197 "Performance and excellence in doctoral and postdoctoral research in Romanian economics science domain" Also, this work was co-financed from the European Social Fund, through the Sectorial Operational Programme Human Resources Development 2007-2013, project number POSDRU/159/1.5/S/138907 "Excellence in scientific interdisciplinary research, doctoral and postdoctoral, in the economic, social and medical fields -EXCELIS", coordinator The Bucharest University of Economic Studies. Moreover, the authors gratefully acknowledge partial support of this research by Webster University Thailand.

References

1. Binz, C., Hair, J.F., Pieper, T.M. and Baldauf, A., (2013). 'Exploring the effect of distinct family firm reputation on consumers' preferences', *Journal of Family Business Strategy*, no. 4, pp. 3-11.

2. Cotfas, L.A., (2014). 'A finite-dimensional quantum model for the stock market', *Physica A: Statistical Mechanics and its Applications*, vol. 392, no. 2, pp. 371-380.

3. Delcea, C., (2014). 'Not Black. Not even White. Definitively Grey Economic Systems', *The Journal of Grey System*, vol. 26, issue 1, pp. 11-25.

4. Delcea, C., Cotfas, L. and Paun, R., (2014). 'Grey social networks – a Facebook case study' Proceedings of the 6th International Conference on Computational Collective Intelligence Technologies and Applications, Lecture Notes in Computer Science, Springer.

5. Delcea, C., Cotfas, L. and Paun, R., (2014). 'Understanding Online Social Networks Users – a Tweeter Approach' Proceedings of the 6th International Conference on Computational Collective Intelligence Technologies and Applications, Lecture Notes in Computer Science, Springer.

6. Deng, J.L. (2002) 'Theory basis', Huanzhong University of Science and Technology Publishing House.

Camelia Delcea, Ioana-Alexandra Bradea and Ramona-Mihaela Paun (2015), Journal of Internet Social Networking and Virtual, DOI: 10.5171/2015.839277

7. Heidemann, J., Klier, M. and Probst, F., (2012). 'Online social networks: A survey of a gobal phenomenon', *Computer Networks*, no. 56, pp. 3866-3878.

8. Ho., S.S., Gonzalez, R.D., Abelson, J.L. and Liberzon, I., (2012). 'Neurocircuits underlying cognition-emotion interaction in a social decision making context', *NeuroImage*, no. 63, pp.843-857.

9. Lian, Z.W., Dand, Y.G., Wang, Z.W. and Song, R.X., (2009). 'Grey Distrance Incidence Degree and Its Properties' Proceedings of 2009 IEEE International Conference on Grey Systems and Intelligent Services, pp. 37-41.

10. Liu, S.F., Lin, Y., (2010) 'Grey Systems – Theory and Applications', Understanding Complex Systems Series, Springer-Verlag Berlin Heidelberg.

11. Liu, R., Cui, J.F. and Wang, Z.X., (2009). 'Gini degree of grey incidence and its application in central Henan urban agglomeration economic development' Proceedings of 2009 IEEE International Conference on Grey Systems and Intelligent Services, pp. 27-31.

12. Schniederjans, D., Cao, E. and Schniederjans, M., (2013). 'Enhancing financial performance with social media: An impression management perspective', *Decision Support Systems*, no. 55, pp. 911-918.

13. Sohn, D., (2014). 'Coping with information in social media: The effect of network structure and knowledge on perception in information value', *Computers in Human Behavior*, no. 32, pp. 145-151.

14. Tang, W.X., (1995). 'The concept and the computation method of T's correlation degree', *Application of Statistics and Management*, no. 14, pp. 34-37.

15. Wang, Q.Y., (1999). 'The Grey Relational Analysis of B-Model', *Journal of Huazhong University of Science and Technology*, pp. 77-82.

16. Wang, Q.Y. and Zhao, X.H., (1999). 'The Relational Analysis of C-Model', *Journal of Huazhong University of Science and Technology*, pp. 75-77.

17. Wilkins, S. and Huisman, J., (2014). 'Corporate images' impact on consumers' product choices: The case of multinational foreign subsidiaries', *Journal of Business Research*, no. 67, pp. 2224-2230.

18. Xiao, X.P., (1997). 'Theoretical study and reviews on the computation method of grey interconnect degree', *Systems Engineering Theory and Practice*, pp 76-81.

19. Xu, Y., Zhang, C. and Xue, L., (2013). 'Measuring product susceptibility in online product review social network', *Decision Support Systems*, no. 33, pp. 156-166.

Camelia Delcea, Ioana-Alexandra Bradea and Ramona-Mihaela Paun (2015), Journal of Internet Social Networking and Virtual, DOI: 10.5171/2015.839277