# Bibliometric View over the Online Social Networks Field

Camelia Delcea, Bucharest University of Economic Studies, Bucharest, Romania, <a href="mailto:camelia.delcea@csie.ase.ro">camelia.delcea@csie.ase.ro</a> (contact author)

Ioana Bradea, Bucharest University of Economic Studies, Bucharest, Romania, <a href="mailto:alexbradea11304@yahoo.com">alexbradea11304@yahoo.com</a>

Ramona Paun, Webster University, Bangkok, Thailand, <a href="mailto:paunrm@webster.ac.th">paunrm@webster.ac.th</a>

### **Abstract**

As bibliometrics analysis is one of the most common used technique when dealing with the evolution of a specific field, this type of analysis have been used in this paper for offering a proper view of the social networks evolution, with accent on the online social networks area. Using the Web of Science (WoS) search engine, a series of papers focusing on the social networks' studies have been extracted and analysed. Therefore, all of the five citation indexes covered by the WoS Core Collection have been considered for conducting this analysis. More than 70000 papers have been analysed form both the social networks and OSN area, underlying the fact that the social networks/OSN area is a continuous growing area, gathering year by year new researches/ researchers from all around the world. Even more, the citation metrics are strengthening this area's continuous growing due to their higher number from one year to another.

**Keywords**: online social networks, analysis, bibliometrics, h-index, citations analysis.

## 1.Introduction

The online environment have become the meeting point for people from all over the world, changing information at a glance on all life aspects, all of these being possible due to both people commitment to the online social networks and rapid development of the Web 2.0 technologies (Delcea et al., 2014; Cotfas, 2013, Cotfas and Roxin, 2013).

Using a visualization software, for example Gephi 0.8.2 and conducting a very simple analysis on a series of Facebook networks, it can be seen that these networks are coming in different shapes and sizes. An example of such networks visualization can be seen in Figure 1.

Over the years, a series of studies have been conducted on the social networks analysis, from which the online social networks (OSN) area is an important part. Therefore, some of the main focusing areas when dealing with online social networks can be grouped in:

- A. Social Aspects of the OSN such as:
  - a. social capital (Ellison et al., 2007),
  - b. privacy issues and disclosure (Lewis et al., 2008; Nosko et al., 2010),
  - c. age differences (Pfeil et al., 2009),
  - d. social activity and social action (Cheung et al., 2011; Cheung et al., 2010),

- e. addiction and behaviours (Kaus and Griffiths, 2011; Benevenuto et al., 2009).
- B. Learning (Greenhow and Robelia, 2009; Yu et al., 2010),
- C. Marketing and Communication:
  - a. word-of-mouth communication (Brown et al., 2007),
  - b. viral marketing (Subramani and Rajagopalan, 2003)
- D. Economics:
  - a. companies' financial performance (Schniederjans et al., 2013),
  - b. online public goods (Wasko et al., 2009).
- E. Medicine:
  - a. medical professionalism (Thompson et al., 2008; Guseh et al., 2009),
  - b. patients' communication (Greene et al., 2011)
  - c. patient-doctor relationship in OSN (Bosslet et al., 2011), etc.

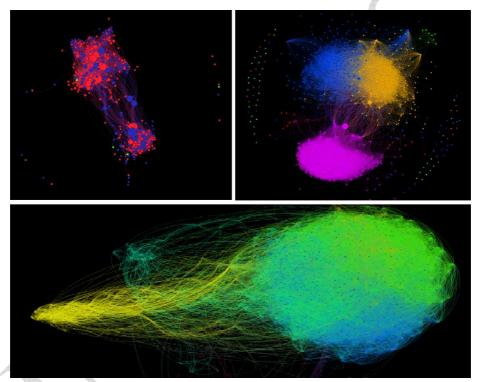


Fig 1. Different personal networks visualization using Gephi 0.8.2.

The paper is organized as it follows: Section 2 presents a short bibliometric analysis on the social networks field, while the Section 3 focuses on the OSN area and presents some indicators such as: no. of papers written, no. of citations, evolution of the field, provenience countries, papers' language, type of papers, etc. Section 3 presents a citation analysis and makes a short review of the OSN papers. At the end, some conclusions are drawn and a short list of references in presented.

## 2. Perspectives on Social Networks' Bibliometrics

As bibliometrics analysis is one of the most common used technique when dealing with the evolution of a specific field, this type of analysis have been used in this paper for offering a proper view of the social networks evolution, with accent on the online social networks area.

Using the Web of Science (WoS) search engine, a series of papers focusing on the social networks' studies have been extracted and analysed. Therefore, all of the five citation indexes covered by the WoS Core Collection have been considered for conducting this analysis:

- Science Citation Index Expanded (SCI-EXPANDED);
- Social Sciences Citation Index (SSCI);
- Arts & Humanities Citation Index (A&HCI);
- Conference Proceedings Citation Index- Science (CPCI-S);
- Conference Proceedings Citation Index- Social Science & Humanities (CPCI-SSH).

As a result of the search using the "social networks" keywords, 64672 papers have been selected, among which, 12687 papers were containing the "social networks" words-combination in the title.

As the resulting number of papers was quite large and some of the papers were only referring to the social area, excluding the networks field, only the papers which had the keyword combination in the title have been kept and, in the following, the Bibliometric analysis will be strictly related to these papers.

Therefore, the main research areas in which these papers have been written are listed in the Table 1 below:

Table 1: The research areas of the papers written on social networks

RESEARCH AREAS		RECORD COUNT
COMPUTER SCIENCE		3684
ENGINEERING		1586
PSYCHOLOGY		1367
BUSINESS ECONOMICS		1245
SOCIOLOGY		988
TELECOMMUNICATIONS		739
PUBLIC ENVIRONMENTAL (	OCCUPATIONAL HEALTH	653
EDUCATION EDUCATIONAL	L RESEARCH	538
INFORMATION SCIENCE LIE	BRARY SCIENCE	533

OTHER AREAS 927

Graphically, the articles are distributed on the research areas as in Figure 2:

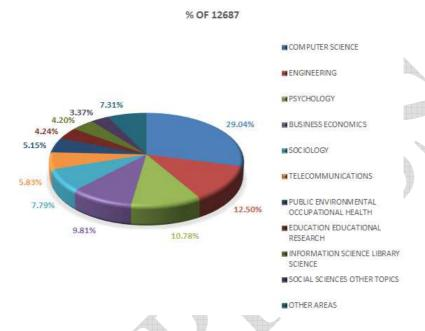


Fig 2. The percentage of social networks articles in different research areas

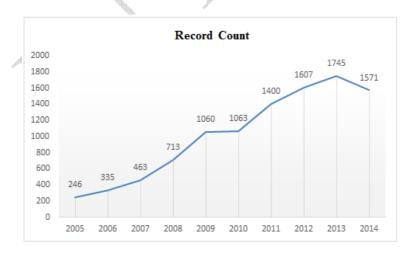


Fig 3. Record count vs. publication year

As pictured in Figure 3 it can be seen that the publication number starting from 2005 to 2014 has an increasing trend, with a peak in 2013, when it has been published 1745 articles on this topic.

More, these 12687 papers can be divided into several categories based on the document type (see Table 2). Therefore, it can be seen that the great majority of the papers were articles (55.569%), followed by proceedings papers (29.329%), book reviews (5.738%), meeting abstracts (5.431%), editorial materials (2.916%), reviews (1.710%) and a few papers are letters (0.520%), news item (0.426%), corrections (0.386%) and notes (0.323%).

Table 2: Document types of the WoS papers

DOCUMENT TYPES	RECORD COUNT
ARTICLE	7050
PROCEEDINGS PAPER	3721
BOOK REVIEW	728
MEETING ABSTRACT	689
EDITORIAL MATERIAL	370
REVIEW	217
LETTER	66
NEWS ITEM	54
CORRECTION	49
NOTE	41

As for the countries or territories from where these papers are originating, the United States of America own the great majority with 40.07% of all the papers, Peoples Republic of China (9.33%), England (7.72%), Canada (4.78%0, Germany (3.72%), Spain (3.61%), Australia (3.60%), Italy (2.66%), Netherlands (2.52%) and South Korea (2.40%). Figure 4 above is picturing the record count for each of these countries.

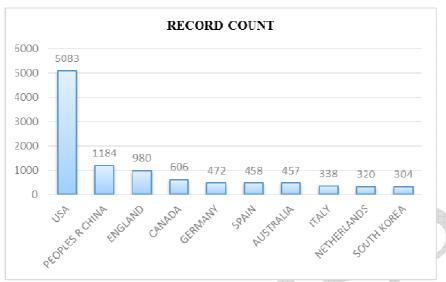


Fig 4. Record count for each country

Another analysis of the published papers can be done with regards to the language of these publications. Table 3 is showing the record count for each language and it can easily be seen that most of the papers are written in English (95.74%), while the rest of 4.26% comes from the papers written in Spanish (1.18%), German (1.14%), French (0.57%), Portuguese (0.52%), Chinese (0.24%), Japanese (0.10%), Russian (0.09%), Italian (0.07%) and Norwegian (0.07%).

Table 3: The language of the papers published on social networks LANGUAGE RECORD COUNT

Lindenge	A		RECORD COUNT
ENGLISH			12146
SPANISH			150
GERMAN			145
FRENCH			72
PORTUGUESE			66
CHINESE			31
JAPANESE			12
RUSSIAN			11
ITALIAN			9
NORWEGIAN			9

Among the most cited papers over the time, Girvan and Newman (2002) have the greatest number of citations (2569) for the "Community structure in social and biological networks" paper. In this

paper, the authors are highlighting a new property that can be found in social networks, along with the well-known: small-world property, power-law degree distribution and network transitivity, namely the community structure property. More, the authors are also proposing a method for detecting such communities taking into account the community boundaries. The results are concluding and they are supported by a two-network example.

## 3. Online Social Networks Research in Numbers and Figures

The online social networks research is a specific part of the social networks, counting 6028 papers that have in topic the "online social networks" keywords. Among them, 823 contain this word combination in title and, in the following, the present chapter is going to focus only on these papers as they are surely strictly related to the online social networks field.

Considering the areas in which the journals or conferences that have hosted these papers are registered, Table 4 below is presenting their distribution. In can be seen that even in the online social networks' case, the computer science field is taking the first place, followed by the engineering field. It should be noted that, depending of the specific of the journal/conference, a paper can be framed in more than one research area. Figure 5 is presenting the percentage of each research area in total papers published on online social networks field.

Table 5: Research areas for the online social networks' papers

RESEARCH AREAS	RECORD COUNT
COMPUTER SCIENCE	418
ENGINEERING	181
TELECOMMUNICATIONS	103
PSYCHOLOGY	68
BUSINESS ECONOMICS	52
EDUCATION EDUCATIONAL RESEARCH	50
INFORMATION SCIENCE LIBRARY SCIENCE	44
COMMUNICATION	38
HEALTH CARE SCIENCES SERVICES	31
PHYSICS	30

### % OF 823

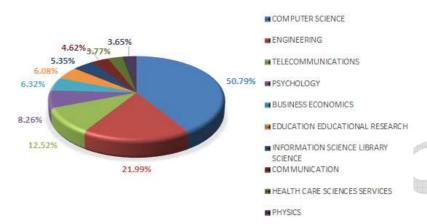


Fig 5. The percentage of online social networks articles in different research areas

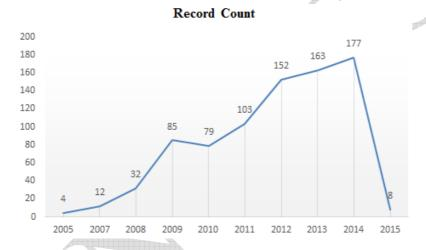


Fig 6. Record count vs. publication year (online social networks papers)

After representing the 823 papers versus their publication year (see Figure 6), it can be seen that the publications in this field are following an ascending trend, having its trend in 2014. As the analysis is conducted at the beginning of the 2015 (more specifically, February 2015), the 8 publications from the graphic are not significantly relevant for the analysis.

The most frequent papers' type is the article published in journals (counting 52.248% from all the papers published in this area), followed by the proceedings papers (39.733%), meeting abstracts (3.281%), editorial material (1.701%), book review (1.215%), review (0.972%), letter (0.608%), news items (0.486%), corrections (0.365%) and bibliographical item (0.122%). Table 6 below is presenting their actual number published in each of these categories.

Table 6: Document types of the WoS online social networks papers

DOCUMENT TYPES	RECORD COUNT
ARTICLE	430
PROCEEDINGS PAPER	327
MEETING ABSTRACT	27
EDITORIAL MATERIAL	14
BOOK REVIEW	10
REVIEW	8
LETTER	5
NEWS ITEM	4
CORRECTION	3
BIOGRAPHICAL ITEM	1

Taking into account the geographical distribution of the papers' authors, it can be concluded that most of the papers are from the United States of America (30,004%), followed by peoples Republic of China (17.618%), England (4.739%), Germany (4.374%), Canada (4.010%), Australia (3.402%), Taiwan (3.281%), Spain (2.795%), South Korea (2.430%) and Italy (2.066%).

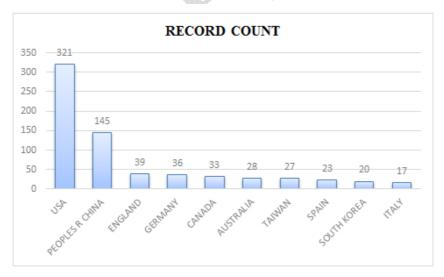


Fig 7. Record count for each country in the online social networks papers case

As in the case of the social networks' papers, even in the online social networks' case the great majority of papers are written in English (98.420%) and the rest of 1.580% in Spanish (0.486%),

Chinese (0.365%), Dutch (0.122%), French (0.122%), Hungarian (0.122%), Norwegian (0.122%), Russian (0.122%) and Turkish (0.122%). Table 7 is summarizing the number of papers written in each language.

Table 7. The language of the papers published on social networks

LANGUAGE	RECORD COUNT
ENGLISH	810
SPANISH	4
CHINESE	3
DUTCH	1
FRENCH	1
HUNGARIAN	
NORWEGIAN	1
RUSSIAN	1
TURKISH	1

Through a comparative analysis, it can be seen (Figure 8) that the ascending trend is present in both the evolutions of the number of papers written on social networks (SN) and online social networks (OSN). The peak has been reached in 2013 for the SN papers, with a total of 1745 papers, while for the OSN the peak was in 2014, 177 papers, showing that this area is one of interest for researches from all around the world.

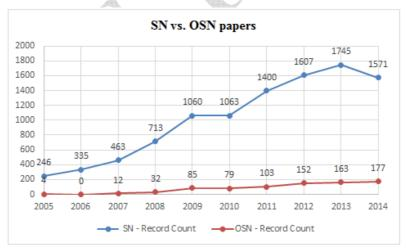


Fig 8. Record count: SN vs. OSN papers

## 4. Online Social Networks Research - a Citations' Analysis

Regarding the citations gathered for the 823 papers considered representative in the online social networks research, the WoS database was also used. From here, it has been established that these OSN papers were cited 4889 times, 4422 of them being citations without self-citations. The number of papers that have cited these OSN papers is 3728, among them 3448 papers were articles without self-citations.

Therefore, the average citations per item are 5.94, while the h-index is 34. The h-index indicator of such a value is showing that, in this case, the selected set of papers is containing at least 34 papers that have received at least 34 citations each. (Merigo et al., 2014)

More, an average citations per year of 325,93 has been reached, 9 paper having more than 100 citations and an average citations per year greater than 12.75. These papers are also summarized in Table 8.

Tabel 8. Top 9 best cited papers on online social networks

	1 o. Top 7 best effect papers on t	AUTHOR/	YEAR	TOTAL NO.	AVERAGE
No.	TITLE	AUTHORS		OF CITATIONS	CITATIONS PER YEAR
1	The Spread of Behavior in an Online Social Network Experiment	Centola, Damon	2010	250	41.67
2	Social capital, self-esteem, and use of online social network sites: A longitudinal analysis	Steinfield, Charles; Ellison, Nicole B.; Lampe, Cliff	2008	236	29.50
3	Measurement and Analysis of Online Social Networks	Mislove, Alan; Marcon, Massimiliano; Gummadi, Krishna R.; et al.	2007	187	20.78
4	Online and offline social networks: Use of social networking sites by emerging adults	Subrahmanyam, Kaveri; Reich, Stephanie M.; Waechter, Natalia; et al.	2008	161	21.12
5	Word of mouth communication within online communities: Conceptualing the online social network	Brown, Jo; Broderick, Amanda J.; Lee, Nick	2007	148	16.44

6	The intersection of online social networking with medical professionalism	Thompson, Lindsay A.; Dawson, Kara; Ferdig, Richard; et al.	2008	133	16.62
7	Multirelational organization of large-scale social networks in an online world	Szell, Michael; Lambiotte, Renaud; Thurner, Stefan	2010	129	21.50
8	The benefits of Facebook "friends": Social capital and college students' use of online social network sites	Ellison, Nicole B.; Steinfield, Charles; Lampe, Cliff	2007	128	14.22
9	The Taste for Privacy: An Analysis of College Student Privacy Settings in an Online Social Network	Lewis, Kevin; Kaufman, Jason; Christakis, Nicholas	2008	102	12.75

The most-cited paper of Centola (2010) starts from the idea that "networks with many clustered ties and a high degree of separation will be less effective for the behavioural diffusion than networks in which locally redundant ties are rewired to provide shortcuts across the social space" (Centola, 2010) and proves that individual adoption is much more likely when participants received reinforcements from a higher number of their neighbours.

A more practical approach is the one of Steifield et al. (2008) which are conducting a longitudinal analysis on the social capital, self-esteem and the use of online social networks. Starting form some of the previous researches in the field, the authors are emphasises the role of Facebook use on the social capital achievement by using a combination of survey methods and in-depth interview with a small number of students. Focusing on both the Facebook use and the psychological well-being aspects and bridging them with the social capital, the authors concluded that due to the communication facilitated by Facebook, especially in initial social interactions, as it mitigates fears of rejection, the lower self-esteem students appear to gain more from their used of Facebook than higher self-esteem students. (Steifield et al., 2008) Other studies that can also be pointed here: personality and motivations associated with Facebook use (Ross et al., 2009), college students' social networking experience on Facebook (Pempek et al., 2009), grey social networks with Facebook exemplification (Delcea et al., 2014; Delcea, 2014) or Twitter ontologies for users' sentiment analysis (Delcea et al., 2014).

More Heidemann et al. (2012) is pointing out a survey of this global phenomenon, while Subrahmanyam et al. (2008) are making a bridge between online and offline social networks and are trying to see whether there is a connection among the activities young people are having on the online social networks and how this can be related to what is really happening outside these OSN, in the offline networks. As a result, the authors concluded that "emerging adults may use different online contexts to strengthen different aspects of their offline connections" (Subrahmanyam et al., 2008).

Some properties of the online social networks, such as: the power-law, small world, scale free, etc. are measured and analysed using data gathered from some of the most popular online social networks, such as Flickr, LiveJournal, Orkut and YouTube by Mislove et al. (2007). A large data set has been considered, consisting in over 11.3 million users and 328 million links. The results confirm the well-known properties of the online social networks, gathering 187 citations.

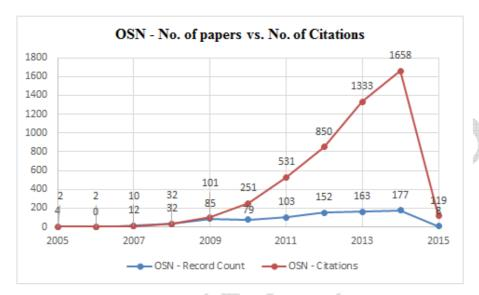


Fig 9. The no. of papers vs. their citations (WoS)

Figure 9 is summarizing the evolution of the number OSN papers and their citations. As it can be seen, both trends for papers and citations are increasingly from a year to another (in 2015 the analysis is just a partial one, due to the fact that the data were gathered only for the two months: January and February 2015).

## **5.Concluding Remarks**

The present paper focus on a bibliometric analysis of the OSN field, as an integrant part of the social networks area. For this, the papers written in both the social networks and OSN are extracted from the Web of Science database and are presented and analysed in terms of total no. of papers published in each area, no. of citations, language of the papers, countries of provenience, types of documents (proceedings papers, journal articles, review, etc).

More than 70000 papers have been analysed form both the social networks and OSN area, underlying the fact that the social networks/OSN area is a continuous growing area, gathering year by year new researches/researchers from all around the world.

Even more, the citation metrics are strengthening this area's continuous growing due to their higher number from one year to another.

## **Acknowledgment**

This paper was cofinanced from the European Social Fund, through the Sectorial Operational Programmee Human Resources Development 2007-2013, project number POSDRU/159/1.5/S/138907 "Excellence in scientific interdisciplinary research, doctoral and postdoctoral, in the economic, social and medical fields -EXCELIS", coordinator The Bucharest University of Economic. Also, this work was co-financed from the Studies European Social Fund through Sectoral Operational Programme Human Resources Development 2007-2013, project number POSDRU/159/1.5/S/134197 "Performance and excellence in doctoral and postdoctoral research in Romanian economics science domain".

#### References

Benevenuto, F., Rodrigues, T. and Meeyoung, C., (2009), "Characterizing User Behaviour in Online Social Networks", *Proceeding of the 9th ACM SIGCOMM Internet Measurement Conference*, pp. 49-62.

Bosslet, G.T., Torke, A.M. and Hickman, S.E. (2011), "The patient-doctor relationship and online social networks: results of a national survey", *Journal of general internal medicine*, vol. 26, issue: 10, pp. 1168-1174.

Brown, J., Broderick, A. and Lee, N., (2007), "Word of mouth communication within online communities: Conceptualing the online social network", *Journal of Interactive Marketing*, vol. 21, issue: 3, pp. 2-20.

Centola, D., (2010), "The Spread of Behavior in an Online Social Network Experiment", *Science*, vol. 329, issue 5996, pp. 1194-1197.

Cheung, C.M.K, Chiu, P.Y. and Lee, M.K.O, (2011), "Online social networks: Why do students use Facebook?", *Computers in Human Behavior*, vol. 27, issue: 4, pp. 1337-1343.

Cheung, C.M.K. and Lee, M.K.O, (2010), "A theoretical model of intentional social action in online social networks", *Decision Support Systems*, vol. 49, issue: 1, pp. 24-30.

Cotfas, L.A., (2013), "A finite-dimensional quantum model for the stock market", *Physica A: Statistical Mechanics and its Applications*, vol. 392, no. 2, pp. 371-380.

Cotfas, L.A. and Roxin, I., (2013), "Alternate reality game for learning", *Proceedings of 12 th International Conference on Informatics in Economy Education Research and Business Technologies*, pp. 121-125.

Delcea, C., (2014), "Not Black. Not even White. Definitively Grey Economic Systems", *The Journal of Grey System*, vol. 26, issue 1, pp. 11-25.

Delcea, C., Cotfas, L. and Paun, R., (2014), "Grey social networks – a Facebook case study", *Proceedings of the 6th International Conference on Computational Collective Intelligence Technologies and Applications*, Lecture Notes in Computer Science, Springer, pp. 125-134.

Delcea, C., Cotfas, L. and Paun, R., (2014), "Understanding Online Social Networks Users – a Tweeter Approach", *Proceedings of the 6th International Conference on Computational Collective Intelligence Technologies and Applications*, Lecture Notes in Computer Science, Springer, pp. 145-153.

Ellison, N.B., Steinfield, C. and Lampe, C., (2007), "The benefits of Facebook "friends": Social capital and ollege students' use of online social networks sites", *Journal of Computer-mediated Communication*, vol. 12, issue: 4, pp. 23-41.

Girven, M. and Newman, M.E.J., (2002), "Community structure in social an biological networks", *Proceeding of the National Academy of Sciences of the United States of America*, vol. 99, issue 12, pp. 7821-7826.

Greene, J., Choudhry, N.K. and Kilabuk, E., (2011), "Online social networking by patients with diabetes: a qualitative eveluation of communication with Facebook", *Journal of general internal medicine*, vol. 26, issue: 3, pp. 287-292.

Greenhow, C. and Robelia, B., (2009), "Informal learning and identity information in online social networks", *Learning Media and Technology*, vol. 34, isseu: 2, pp. 119-140.

Guseh, J.S., Brendel, R.W. and Brendel, D.H., (2009), "Medical professionalism in the age of online social networking", *Journal of medical ethics*, vol. 35, issue: 9, pp. 584-586.

Heidemann, J., Klier, M. and Probst, F., (2012) "Online social networks: A survey of a global phenomenon", *Computer Networks*, no. 56, pp. 3866-3878.

Iancu, B. and Cotfas, L.A. (2014), "DBpedia vs. Wikidata. A comparison from an e-learning point of view", *Proceedings of the 13th International Conference on Informatics in Economy Education Research and Business Technologies*, pp. 112-117.

Kuss, D.J. and Griffiths, M.D., (2011), "Online social networking and addiction – a review of the psychological literature", *International journal of environmental research and public health*, vol. 8, issue: 9, pp. 3528-3552.

Lewis, K., Kaufma, J. and Christakis, N., (2008), "The taste for privacy: an analysis of college student privacy settings in an online social network", *Journal of Computer-mediated Communication*, vol. 14, issue: , pp. 143-151.

Merigo, J.M., Gil-Lafuente, A.M. and Yager, R., (2015), "An overview of fuzzy research with bibliometric indicators", *Applied Soft Computing*, vol. 27, pp. 420-433.

Mislove, A., Marcon, M., Gummadi, K.P., Druschel and Bhattacharjee, B., (2007), "Measurement and Analysis of Online Social Networks", *IMC'07: Proceedings of the 7th ACM SIGCOMM Internet Measurement Conference*, San Diego, pp. 29-42.

Nosko, A., Wood, E. and Seija, M., (2010), "All about me: Disclosure in online social networking profiles: The case of Facebook", *Computers in Human Behavior*, vol. 26, issue 3, pp. 406-418.

Pempek, T.A., Yermolayeva, Y.A. and Calvert, S.L., (2009), "College students' social networking experience on Facebook", *Journal of Applied Developmental Psychology*, vol. 30, pp. 227-238.

Pfeil, U., Arjan, R. and Zaphiris, P., (2009), "Age differences in online social networking – A study of used profiles and the social capital divide among teenagers and older users in MySpace", *Computers in Human Behavior*, vol. 25, issue: 3, pp. 643-654.

Ross, C., Orr. E.S., Sisic, M., Arseneault, J.M., Simmering, M.G. and Orr, R.R., (2009), "Personality and motivations associated with Facebook use", *Computers in Human Behaviour*, vol. 25, pp. 578-586.

Schniederjans, D., Cao, E. and Schniederjans, M., (2013), "Enhancing financial performance with social media: An impression management perspective", *Decision Support Systems*, no. 55, pp. 911-918.

Steinfield, C., Ellison, N.B. and Lampe, C., (2008), "Social capital, self-esteem and used of online social networks sites: A longitudinal analysis", *Journal of Applied Developmental Psychology*, vol. 29, pp. 434-445.

Subrahmanyam, K., Reich, S.M., Waechter, N. and Espinoza, G., (2008), "Online and offline social networks: Use of social networking sites by emerging adults", *Journal of Applied Developmental Psychology*, vol. 29, issue 6, pp. 420-433.

Subramani, M.R. and Rajagopalan, B., (2003), "Knowledge sharing and influence in online social networks via viral marketing", *Communications of the ACM*, vol. 46, issue: 12, pp. 300-307.

Thompson, L.A., Dawson, K.and Ferding, R., (2008), "The intersection of online social networking with medical professionalism", *Journal of General Internal Medicine*, vol. 23, issue: 7, pp. 954-957.

Wasko, M.M, Teigland, R. and Samer, F., (2009), "The provision of online public goods: Examining social structure in an electronic network of practice", *Decision support systems*, vol. 47, issue: 3, pp. 254-265.

Web of Science, WoS (2015), www.webofknowledge.com – accessed in February 2015.

Yu, A.Y., Tian, S.W. and Vodel, D., (2010), "Can learning be virtually boosted? An investigation of online social networking impacts", *Computers & Education*, vol. 55, issue: 4, pp. 1494-1503.