IBIMA Publishing Journal of Research in Nanotechnology http://www.ibimapublishing.com/journals/NANO/nano.html Vol. 2014 (2014), Article ID 850303, 14 Pages DOI: 10.5171/2014.850303



Research Article

Theoretical Investigation of the Hydrogenated Aluminum Cobalt Clusters

Ling Guo

School of Chemistry and Material Science, Shanxi Normal University, Linfen 041004, China

Correspondence should be addressed to: Ling Guo; gl-guoling@163.com

Received date: 29 May 2014; Accepted date: 7 July 2014; Published date: 19 September 2014

Academic Editor: Juguang Han

Copyright © 2014. Ling Guo. Distributed under Creative Commons CC-BY 3.0

Abstract

The chemisorptions of hydrogen on aluminum cobalt clusters are studied with density functional theory. The on-top site is identified to be the most favorable chemisorptions site for hydrogen, and the Al-top sites are the preferred one in the most cases for one hydrogen adsorption in Al_nCo except for Al_nCo (n=1, 4, 6, and 11) clusters. Top on the neighboring or opposition Al and Al atoms ground-state structures are found for two hydrogen adsorption on Al_nCo. The Al-Co, Al-H and Co-H bond lengths evolve very slowly with cluster size; and there is a slight increase in the mean Al-Co bond lengths after H adsorption on the AlCo clusters. In addition, the nearly constant value for Co-H and Al-H bond lengths on different clusters suggests their similar nature of bonding of H. In general, the binding energy of H and 2H are both found to decrease with a decrease in the cluster size. The large binding energies of the hydrogen and the large HOMO-LUMO gaps for Al₃CoH, Al₁₅CoH and Al₁₄CoH₂ make these species behaving like magic clusters. Their stability is further suggesting by the fragmentation energies.

Keywords: Hydrogenated aluminum cobalt cluster; electronic properties; Density functional theory

Introduction

Bulk phase bimetallic systems provide a matter of increasing interest in pure and applied materials sciences and traditional fields of physics and chemistry (Lee et al. 2003; Singh et al. 2005; David and Sylvia 2006; Passacantando et al. 2006; Chen and Johnson 2008; Quyuan et al. 2008). In

catalytic chemistry and chemical engineering, real catalysts mainly consist of a heterometallic or bimetallic system, which can profoundly enhance reactivity and selectivity (Bond 1987). Thus, to get a deeper understanding of the microscopic behavior of these species, the study of bimetallic or so-called alloy clusters provides a suitable tool, since cluster science enables one to

Cite this Article as: Ling Guo (2014), "Theoretical Investigation of the Hydrogenated Aluminum Cobalt Clusters", Journal of Research in Nanotechnology, Vol. 2014 (2014), Article ID 850303, DOI: 10.5171/2014.850303

investigate chemical and physical properties starting from a single atom or molecule toward bulk phase as a function of size. Therefore, in the last decades a number of studies of bimetallic clusters and diatomic molecules have been performed (Tian et al. 2008; Laguna et al. 2010; Zanti and Peeters 2010; Lu et al. 2011; Zhao et al. 2011).

Among the candidate systems to have been considered, the bimetallic aluminum cobalt clusters

That has been the topic of some experimental and theoretical studies (Koel et al. 1985; Nonose et al. 1989; Menezes et al. 1991, 1993; Behm et al. 1994). Several years ago, Nonose (1989) performed co-workers and chemisorptions reactivity studies of neutral Al_nCo_m (n>m) and Co_nAl_m (n>m) clusters toward H₂ using a fast flow reactors. In that study, they found that the doping of Con clusters with only one Al atom reveals a remarkable increase of hydrogen chemisorptions rates compared to pure Co_n clusters. On the other hand, pure Al_n clusters do not adsorb hydrogen, which is comparable to Al bulk phase behavior (Koel et al. 1985). Knickelbein and coworkers (1991, 1993) succeeded in a comprehensive investigation of the size dependence of ionization energies of these clusters. These ionization energies studies show that the electronic shell structure of Al_nCo and Al_nCo₂ clusters remains similar to that of pure Al_n clusters. Morse and co-workers (1994) have performed resonant two-photon ionization spectroscopy on small diatomic AlCo aluminides. Pramann and co-workers (2001) have measured the photoelectron spectra of small mass-selected aluminum-rich Al_nCo⁻ (n=8-17), and cobalt-rich Co_nAl_m- clusters (n=6, 8, 10; m=1, 2) are measured at photon energies of 3.49 eV with the aid of a magnetic bottle photoelectron spectrometer.

Since the pioneering work of Knight et al. (1984) exhibiting a direct relationship between the pronounced peaks in the mass ion intensities (commonly referred to as magic numbers) of Na clusters and electronic shell closure, considerable theoretical and experimental work has been carried out to search for new magic numbers in compounds

as well as charged metal clusters (1997). The electronic shell closure derived from the Iellium model dictates that metal clusters with 2, 8, 20, 40 ... electrons are particularly stable as they correspond to complete filling of 1s, 1s1p, 1s1p1d2s, 1s1p1d2s1f2p ... groups of orbital, respectively. As Al, Co, and alkali metal atoms exhibit free-electron-like behavior in their respective bulk phases, one would expect the atomic and electronic structure as well as relative stabilities of cobalt-doped aluminum clusters to exhibit the same behavior as those of alkali atom-doped aluminum clusters (1994). Since both clusters contain the same number of valence electron; for example, if clusters are born neutral, Al₁₃Co cluster should exhibit enhanced stability (and, hence, a peak in the mass spectra) over their neighbors, as it would contain 40 valence electrons.

Against this background, the sequential growth of small Al_nCo clusters with n=1-17 (Guo 2007, 2008) have been explored recently. And to obtain further insights on the nature of chemisorption of a single H_2 molecule on Al_nCo clusters, the extensive calculations of chemisorption of H₂ and sequential hydrogen loading on the above energetically stable clusters are studied. A detailed picture of chemisorption of H₂ on Al_nCo (n=1-15) nanoclusters based on an analysis of energies, HOMO-LUMO gap, Stability, fragmentation behavior, and Bonding nature are presented. So, the understanding of the adsorption of H₂ molecule on aluminum cobalt clusters could give useful insight on hydrogen interaction with other alloy clusters.

The paper is organized as follows: A brief account of the computational methodology is given in Sec. 2, followed by a detailed presentation and discussion of the first-principles calculations in Sec. 3 on small aluminum cobalt clusters with n=1-15 Al_nCo and up to two hydrogen atoms. These will provide an understanding of the nature of interaction of hydrogen with aluminum cobalt clusters and the magic behavior of these clusters. A summary of my findings and conclusions are given in Sec. 4.

Ling Guo (2014), Journal of Research in Nanotechnology, DOI: 10.5171/2014.850303

Methodology

All calculations are performed using the density functional theory (DFT) provided by the Gaussian 03 suite of programs (Frisch 2004). The density functional is treated with the generalized gradient approximation (GGA) corrected-exchange potential of the B3LYP (Becke 1993), and its application has been shown to be effective (Guo 2007, 2008). The double- ξ basis set lanl2dz is employed (Hay 1985). Frequency analyses at the optimized structures are carried out at the same theoretical level to clarify if the optimized structures are true minima or transition states on the potential energy surfaces of specific clusters. All of the obtained, most stable clusters are characterized as energy minima without imaginary frequencies. The geometries are fully optimized. The structures of small Al_nCo (n=1-15) clusters are reported in my previous paper (Guo 2007, 2008).

Low energy structures may be missed if the starting configurations of the search are not set appropriately. In order to avoid this, ab initio simulations starting with several initial and three-dimensional two-dimensional structures are performed for each Al_nCo adsorbate cluster. For simulating the adsorption process, different orientations of the molecules with respect to the Al_nCo cluster are considered for optimization, and the H_2 molecules and the Al_nCo cluster are allowed to relax freely. To avoid computational bias, the cluster and H₂ chemisorptions geometries are fully optimized without imposing symmetry

constraints until the maximum force is less than 4.5×10^{-4} eV/Å and the maximum displacement is less than 1.8×10^{-3} Å. The Binding energies (BE) of Al_nCo and Al_nCoH_m are calculated based on eqs (1) and

BE
$$(Al_nCo)=E(Al_nCo)-nE(Al)-E(Co)$$

(1)

(2).

 $(Al_nCoH_m)=E(Al_nCoH_m)-nE(Al)-E(Co)-mE(H)$ (2)

where m and n represent the size of the clusters, $E(Al_nCo)$, $E(Al_nCoH_m)$, E(Al), E(Co), and E(H) are energies of Al_nCo , Al_nCoH_m clusters, and Al, Co, H atoms, respectively.

Results and discussions

Hydrogen on Al_nCo(n=1-15)

The optimized geometries for the adsorption of one and two H atoms on small $Al_nCo(n=1-15)$ clusters are shown in Fig.1. In Table 1 and 2, the values of the binding energy, the HOMO-LUMO energy gaps, and the mean nearest-neighbor bond lengths of $Al_nCo(n=1-15)$ and Al_nCoH_m (*n*=1-15; *m*=1,2) clusters are displayed for all the isomers shown in Fig.1. For the chemisorptions of H₂ on the Al_nCo cluster, there are three possible adsorption sites: 1-fold on top, 2-fold edge, and 3-fold hollow site. The calculation result that the on-top adsorption shows configuration is energetically most stable.

Ling Guo (2014), Journal of Research in Nanotechnology, DOI: 10.5171/2014.850303

	Cluster	Gap(eV)	BE	d _{Al-Co} (Å)
1a	AlCo	2.53	1.85	2.503
2a	Al ₂ Co	1.70	3.52	2.514
3a	Al ₃ Co	2.34	4.88	2.253
4a	Al ₄ Co	1.13	7.24	2.575
5a	Al ₅ Co	1.34	8.70	2.282
6a	Al ₆ Co	1.30	11.03	2.533
7a	Al ₇ Co	1.98	13.04	2.494
8a	Al ₈ Co	1.93	15.11	2.427
9a	Al ₉ Co	1.78	16.87	2.557
10a	Al ₁₀ Co	1.25	18.39	2.567
11a	Al ₁₁ Co	1.67	20.86	2.513
12a	Al ₁₂ Co	1.62	22.70	2.471
13a	Al ₁₃ Co	2.33	25.47	2.555
14a	Al ₁₄ Co	1.58	27.66	2.546
15a	Al ₁₅ Co	1.84	29.48	2.506

Table 1: Binding energies (BE), and HOMO-LUMO gaps of various Al_nCo clusters obtained using the B3LYP-DFT method. d_{Al-Co} is the mean nearest-neighbor bond lengths between Al and Co atoms

The predicted ground-state spin multiplicity for AlCo is found to be a triplet. The calculated equilibrium bond length is 2.50 Å. The associated Al-Co stretching frequency for the ground-state cluster is 267 cm⁻¹. It is seen that the BE of H on AlCoH (2.23 eV) is different to that of H on AlCo (5.58 eV). This shows that both AlCoH and AlCoH₂ have different stability.

The ground-state Al_2Co cluster is a spin doublet isosceles triangle with C_{2v} symmetry and a binding energy of 3.52 eV. The ground state corresponding to Al_2CoH cluster is a spin triplet with a Al-H bond length of 1.64 Å

(Table 2) and an Al-H stretching frequency of 1751 cm⁻¹, and the H atom takes on-top adsorption with the Al atom, which is different from the structure of AlCoH with 2-fold edge model. The BE of H on Al₂Co is 6.22 eV. The C_{2v} isomer [Fig. 1(2c)] with two H atoms bridging in two Al atoms is found for the most stable geometry of Al₂CoH₂ cluster. Other optimized geometries are also considered for this cluster, for example, occupied different places of Al and Co atom (2d) or two H atoms are located on top Al atoms (2e). None of them are more stable than the ground state structure.

Table 2: Binding energies (BE's), structures, and HOMO-LUMO gaps of various clusters obtained using the B3LYP-DFT method. d_{AI-Co} , d_{AI-H} , and d_{Co-H} , are the mean nearest-neighbor bond lengths between Al and Co atoms, Al and H atoms, Co and H atoms. Location of H is represented by symbols n, o, b, f, t, h which mean neighboring, opposite, bridge, farthest, top and hollow site, respectively

	Cluster	Location Of H	Gap (eV)	Total BE (eV)	BE of H (eV)	d _{Al-Co} (Å)	d _{AŀH} (Å)	D _{Со-Н} (Å)
1b	AlCoH	b(Al, Co)	2.28	4.08	2.23	2.470	2.011	1.622
1c	AlCoH ₂	t(Al, Al)	3.61	7.43	5.58	2.417	1.619	
2b	Al ₂ CoH	t(Al)	2.12	6.22	2.97	2.553	1.635	
2c	Al ₂ CoH ₂	b(Al, Al)	3.23	8.94	5.42	2.584	1.828	

Ling Guo (2014), Journal of Research in Nanotechnology, DOI: 10.5171/2014.850303

2d	Al ₂ CoH ₂	t, b(Al, Co)	3.10	8.77	5.25	2.400	1.817	1.653
2e	Al ₂ CoH ₂	t(Al, Al)	2.66	8.55	5.03	2.509	1.591	
3b	Al ₃ CoH	t(Al)	2.05	8.28	3.40	2.528	1.618	
3c	Al ₃ CoH	t(Al)	2.20	7.88	2.99	2.574	1.835	
3d	Al ₃ CoH ₂	n, t(Al, Al)	3.06	11.25	6.37	2.565	1.618	
3e	Al ₃ CoH ₂	t(Al, Al)	2.14	10.43	5.55	2.733	1.620	
3f	Al ₃ CoH ₂	b, b(Al,Co)	1.77	10.31	5.43	2.531	1.837	1.740
4b	Al ₄ CoH	t(Co)	1.91	9.49	2.24	2.256		1.505
4c	Al ₄ CoH ₂	o, t(Al, Al)	1.61	12.63	5.39	2.514	1.610	
4d	Al ₄ CoH ₂	h, h(Al,Co)	1.83	12.48	5.23	2.529	2.052	1.692
5b	Al ₅ CoH	t(Al)	1.41	11.68	2.98	2.252	1.618	
5c	Al ₅ CoH	b(Al, Co)	1.27	11.32	2.62	2.501	1.874	1.674
5d	Al ₅ CoH ₂	n,t(Al,Al)	1.30	14.70	6.00	2.241	1.616	
5e	Al ₅ CoH ₂	n,t(Al,Co)	1.54	14.40	5.70	2.291	1.615	1.577
5f	Al ₅ CoH ₂	n,t(Al,Al)	1.64	14.28	5.58	2.262	1.624	
6b	Al ₆ CoH	b(Al,Al)	2.17	13.75	2.71	2.512	1.810	
6c	Al ₆ CoH	t(Al)	2.00	13.67	2.63	2.574	1.612	
6d	Al ₆ CoH ₂	o, t(Al, Al)	2.27	16.35	5.32	2.622	1.610	
6e	Al ₆ CoH ₂	n,t(Al, Al)	1.43	16.26	5.22	2.529	1.611	
6f	Al ₆ CoH ₂	n,t(Al, Al)	1.52	16.08	5.05	2.620	1.609	
7b	Al ₇ CoH	t(Al)	2.27	15.86	2.83	2.341	1.625	
7c	Al ₇ CoH	t(Al)	2.08	15.85	2.81	2.498	1.606	
7d	Al ₇ CoH	b(Al, Al)	2.00	15.31	2.27	2.382	1.807	
7e	Al ₇ CoH ₂	n, t(Al, Al)	1.93	18.54	5.50	2.838	1.609	
7f	Al ₇ CoH ₂	o, t(Al, Al)	1.69	18.46	5.42	2.419	1.608	
7g	Al ₇ CoH ₂	o,t(Al, Al)	1.52	18.23	5.19	2.304	1.606	
8b	Al ₈ CoH	t(Al)	1.84	17.68	2.57	2.342	1.612	
8c	Al ₈ CoH	t(Al)	1.63	17.62	2.51	2.350	1.607	
8d	Al ₈ CoH ₂	o, t(Al, Al)	1.73	20.68	5.57	2.386	1.609	
8e	Al ₈ CoH ₂	n, t(Al, Al)		20.34	5.23	2.398	1.608	
8f	Al ₈ CoH ₂	o,t(Al, Al)	1.19	20.21	5.10	2.492	1.604	
9b	Al ₉ CoH	t(Al)	1.37	19.51	2.64	2.378	1.605	
9c	Al ₉ CoH ₂	n, t(Al, Al)	1.87	22.38	5.51	2.378	1.606	
9d	Al ₉ CoH ₂	o, t(Al, Al)	1.77	22.32	5.45	2.348	1.612	
10b	Al ₁₀ CoH	t(Al)	1.57	21.49	3.10	2.378	1.604	
10c	Al ₁₀ CoH ₂	n,t(Al, Al)	1.69	24.53	6.14	2.534	1.601	
10d	Al ₁₀ CoH ₂	n,t(Al,Al)	1.27	23.62	5.23	2.425	1.604	
11b	Al ₁₁ CoH	b(Al, Co)	1.51	23.21	2.35	2.621	1.983	1.589
11c	Al ₁₁ CoH ₂	n, t(Al, Al)	1.70	26.33	5.47	2.368	1.604	

Ling Guo (2014), Journal of Research in Nanotechnology, DOI: 10.5171/2014.850303

11d	$Al_{11}CoH_2$	o, t(Al, Al)	1.66	26.21	5.35	2.410	1.599
12b	Al ₁₂ CoH	t(Al)	1.39	25.58	2.88	2.527	1.602
12c	$Al_{12}CoH_2$	n,t(Al, Al)	1.65	29.08	6.38	2.574	1.600
12d	$Al_{12}CoH_2$	n,t(Al, Al)	1.46	28.46	5.76	2.602	1.600
13b	Al ₁₃ CoH	t(Al)	1.91	27.59	2.12	2.591	1.611
13c	Al ₁₃ CoH ₂	n,t(Al,Al)	1.72	29.82	4.35	2.422	1.675
14b	Al ₁₄ CoH	t(Al)	2.11	30.01	2.35	2.508	1.604
14c	$Al_{14}CoH_2$	n,t(Al,Al)	1.88	33.60	6.12	2.556	1.602
15b	Al ₁₅ CoH	t(Al)	1.97	32.30	2.82	2.556	1.600
15c	$Al_{15}CoH_2$	o,t(Al,Al)	1.90	35.16	5.68	2.405	1.602

The ground-state Al₃Co cluster is a spin triplet tetrahedron [Fig. 1(3a)] with C_{3v} symmetry and a binding energy of 4.88 eV. Two optimized geometries are found for Al₃CoH cluster, both of the same multiplicity, doublets. Interaction of H 1-fold on top of Al₃Co [Fig. 1(3b)] with C_1 symmetry is favorable as compared to a 2-fold edge site of Al [Fig. 1(3c)] with C_s symmetry by 0.40 eV. The BE is big (3.40 eV) that it is difficult to make further interaction with hydrogen atom. In order to confirm this, I carried out calculation on Al₃CoH₂. Three configurations for H are studied: (i) where two H atoms are on the top sites of two neighboring Al atoms [Fig. 1(3d)], (ii) where two H atoms are on the top site of one Al atom [Fig. 1(3e)], (iii) where one H atom is bridging with two Al atoms and another one with Co and Al atoms [Fig. 1(3f)] making the C_s structure as shown in Figs. 1(3d)-1(3f). The energy difference of the first two of these is 0.82 eV (Table 2). Also the C_s structure 3f lies 0.94 eV higher in energy than the 3d structure. The BE for 2H is 6.36 eV (Table 2) and it shows that the interaction between two hydrogens on Al₃Co is not attractive. This energy is higher than the dissociation energy of H_2 (4.60 eV). Accordingly, hydrogen is likely to be dissociated on Al₃Co. The distance between two hydrogens on Al₃Co in the lowest-energy state is 5.32 Å as compared to the bond length of 0.75 Å in H₂. Therefore, two hydrogens are dissociated configuration. in a The dissociation can happen on a top site of Al₃Co. Since there are several such sites, the probability for such a dissociative process is also high.

The ground-state found for Al₄Co is a spin doublet pyramid (C_{4v}) structure [Fig. 1(4a)] with a binding energy of 7.24 eV. The spin multiplicity found for Al₄CoH is a spin singlet and its structure, different with small clusters above, prefers a top site of Co atom [Fig. 1(4b)] on it. In the case of two H on Al₄Co, two H atoms on the top site of Al atom [Fig. 1(4c)] is the ground state, and the spin multiplicity is quartet. The structure with two H atom taking 3-fold hollow site on two Al and one Co atoms [Fig. 1(4d)] is 0.16 eV higher in energy. Both 4c and 4d geometries are with C_{2v} symmetry.

Al₅Co is a spin triplet structure [Fig. 1(5a)] with D_{3h} symmetry. Similar to Al₂Co and Al₃Co, one H is most favorable on a top site of Al atom [Fig. 1(5b)], and it is with a binding energy of 0.36 eV stronger than that of the bridging between Al and Co atom adsorption [Fig. 1(5c)]. The BE (2.98 eV) of H on Al₅Cois also one of the largest among all the clusters studied. Accordingly, Al₅CoH should have large abundance. Two H favor top sites of neighbor Al and Al atoms [Fig. 1(5d)]. The BE of this isomer is 6.00 eV which is again quite large and slightly lower than the value for Al₃CoH₂. This should also make hydrogen dissociate on this cluster unless there is a barrier. Isomers with two H on different top sites of Al and Co atoms [Fig. 1(5e)] and the same Al atom have 0.30 and 0.42 eV higher energies, respectively.

For these small clusters the BE per H is high with n=1 and 5. And the addition of a second H increases nearly the same value of BE for n=2-5. On the other hand, for n=1, the addition of a second H increases the BE

Ling Guo (2014), Journal of Research in Nanotechnology, DOI: 10.5171/2014.850303

significantly. My calculations suggest that H_2 is likely to be combining at least on AlCo small cluster and these clusters could disintegrate, such as AlCoH₂, or combine with others to form energetically more favorable species.

The lowest-energy isomer of Al₆Co is a capped triangular prism structure [Fig. 1(6a)] with C_{2v} symmetry. Adsorption of single hydrogen on a top, edge or hollow site of Al atom or Co atom is considered. The BE (2.71 eV) of H on an edge site of two Al atoms of Al₆Co [Fig. 1(6b)] is the smallest among all the clusters. The fragmentation energy (see below) is also small and this gives further support for the instability of Al₆CoH. Accordingly, it may not have large abundances, and the structure (6c) with hydrogen on a top site lies 0.08 eV high in energy. For two hydrogen atoms on Al₆Co, several configurations are studied. These include two opposite top of Al and Al atoms in the different triangle [Fig. 1(6d)], two neighboring top of Al and Al atoms in the same triangle [Fig. 1(6e)] and different triangle [Fig. 1(6f)]. The calculated BE's given in Table 2. The most favorable adsorption sites are structure 6d. The two H have a similar configuration as in Al₄CoH₂. The BE for 2H is 5.32 eV and it shows that interaction between two hydrogen on Al₆Co is not more attractive than clusters discussed above. However, this energy is also higher than the dissociation energy of H_2 (4.6 0 eV). Accordingly, hydrogen is likely to be dissociated on Al₆Co. The distance between two hydrogens on Al₆Co in the lowest-energy state is very long as compared to the bond length of 0.75 Å in H_2 . Therefore, two hydrogens are in a dissociated on Al₆Co. The dissociation can happen on a top site of Al₆Co. Since there are several such sites, the probability for such a dissociative process is also high.

For Al₇Co, the lowest-energy structure is a spin triplet with C_s symmetry [Fig. 1(7a)]. One hydrogen adsorption is favorable on the top of the headpiece Al atom [Fig. 1(7b)]. The BE (2.83 eV) of H on Al₇Co is also one of the smallest among all the clusters studied. Isomers with H on the top site of capping Al

atom [Fig. 1(7c)] and Co atom [Fig. 1(7d)] are 0.02 and 0.56 eV higher in energies, respectively. The small HOMO-LUMO gap is likely to make further interaction of hydrogen with this cluster energetically not so favorable. In order to confirm this, some calculations are carried out on Al₇CoH₂. Several initial configurations are considered for two hydrogens. These include H atoms on the top of two neighboring Al and Al atoms in the lower part of the Al₇Co cluster [Fig. 1(7e)]. This has the lowest energy. The HOMO-LUMO gap is lower (1.93 eV) and the addition of one more hydrogen to Al₇Co leads to a gain of 5.50 eV, an increase of more than 2.67 eV in the BE of H as compared to one hydrogen on Al₇Co. The other calculated positions for two hydrogens on Al₇Co are one on top of two distant Al atoms [Fig. 1(7f)] or two opposite Al atoms [Fig. 1(7g)]. The energy, the HOMO-LUMO gap, and other structural information are given in Table 2. The energies of the isomers [Fig. 1(7f, 7g)] are close to that of Fig. 1(7e), and their energy differences with 7e are 0.08 and 0.31 eV, respectively.

Al₈Co has Cs symmetry [Fig. 1(8a)]. This structure can be very roughly decomposed into two interacting entities: structure Al₄Co and Al₄ are bridged with two Al-Co and Al-Al bonds. Similar to Al₄Co, this cluster would be anticipated not to favor to react with one hydrogen; indeed, the BE of H is 2.57 eV similar to Al₄Co of 2.24 eV. One H is favorable on a top site of Al atom in the top part of Al₈Co [Fig. 1(8b)], and from now on, all the clusters later have the same geometry. Structure Fig. 1(8c) with H atom on a top site of another Al atom is only 0.06 eV less stable. Therefore, the interaction depends very sensitively on the electronic and atomic structures of clusters. Adsorption of two hydrogen are studied on a few selected sites which included two neighboring faces with H atoms on the different Al atoms [Fig. 1(8d)], the two H atoms on the top sites of neighboring Al and Al atoms in the upper part of Al₈Co [Fig. 1(8e)], and two opposite top sites of neighboring Al atoms in the upper part of Al₈Co [Fig. 1(8f)]. The 8d isomer has the lowest energy (Table 2). The BE of this isomer is 5.57 eV, which is larger than Al_nCo (n=2, 4, 6 and 7) and similar to

Ling Guo (2014), Journal of Research in Nanotechnology, DOI: 10.5171/2014.850303

AlCo and slightly slower than the value for Al_3Co and Al_5Co .

The lowest energy structures for Al₉Co, Al₁₀Co and Al₁₁Co clusters are spin triplet structure with C₁ symmetry, spin doublet structure with C₂ symmetry, and spin triplet structure with C₁ symmetry, respectively. And the binding energies are 16.87, 18.39 and 20.86 eV. The Al₉Co may be viewed as an Al atom attached to the most stable form of Al₈Co. H adsorption on Al atom [Fig. 1(9b)], a doublet, is the most stable with a binding energy of 2.64eV. The ground state corresponding to Al₉CoH₂ cluster is a spin singlet with an average Al-As bond length of 2.378 Å, which is the same as Al₉CoH. Two H favor top sites of neighbor Al and Al atoms [Fig. 1(9c)]. Just like the Al₃Co and Al₅Co, Al₇Co clusters discussed above. Two H adsorption on distant Al and Al atom [Fig. 1(9d)], a spin singlet is a substable structure with a binding energy of only 0.09 eV less than the ground state.

Both of $Al_{10}Co$ and $Al_{11}Co$ clusters adsorb H on Al atom [Fig. 1(10b) and 1(11b)], and the lowest energy structures for both $Al_{10}CoH_2$ and $Al_{11}CoH_2$ clusters are also two H prefer on the top sites of neighbor Al and Al atoms [Fig. 1(10c) and (11c)].

For Al₁₂Co, the C_s symmetrical Al₁₂Co cluster [Fig. 1(12a)] has been computed to be the most stable using B3LYP/lanl2dz method. Adsorption of single hydrogen on the top site of Al atom [Fig. 1(12b)] is considered. The BE (2.88eV) of H on Al_{12} Co is one of the largest among all the clusters studied. However, the HOMO-LUMO gap is small (1.39 eV). The small HOMO-LUMO gap is likely to make further interaction of hydrogen with this cluster energetically so favorable. In order to confirm this, calculations on Al₁₂CoH₂ are carried out. Several initial configurations are considered for two hydrogens. These include two H atoms on the top sites of neighboring and opposite Al and Al (Co) atoms in the same hexagon and two H atoms on the top sites of Al and Al (Co) atoms in the neighboring faces. The 1(12d) isomer is 0.62 eV less stable as compared to the 1(12c) isomer that is the most favorable. In order to further check the results obtained from the B3LYP method, BE's for H on the top sites of $Al_{12}Co$ is calculated using the PW91 method. It is found that the BE's of hydrogen is 2.69 eV. This result is quite close to the value (2.88 eV) obtained from the B3LYP method.

Al_nCo (n=13-15) take the C₁, C₁ and C_s structures as their ground states, respectively. For Al_nCoH (n=13-15), the ground states reveal top H bonding to the Al atoms [Fig. 1(13b), 1(14b) and 1(15b)]. The spin multiplicity found for them are all doublet. Top on the neighboring Al and Co atoms ground-state structures are found for Al_nCo (n=13-15) [Fig. 1(13c), 1(14c) and 1(15c)].

Stability and fragmentation behavior

In order to check the stability of the lowest-energy isomers , vibrational frequencies for selected clusters have been calculated using the B3LYP/lanl2dz level of theory. It is found that the lowest-energy isomers of all kinds of clusters discussed above have all real frequencies and are, therefore, stable. Figure 2 shows the plot of the BE of one and two H atoms on Al_nCo clusters. As discussed in the previous section, the BE is large for H with *n*=3, 5, 7, 10, 12, and 15 of Al_nCoH atoms. And, for 2H, clusters with *n*=3, 5, 10, 12, and 14 have higher BE's. The stability of these complexes is further studied from the fragmentation energies (Table 3). Channels with $Al_{n-1}CoH_m$, $Al_{n-2}CoH_m$, or Al_{n-1}CoH_{m-1} molecule being one of the fragments have been studied. It is noted that in all these processes, the fragmentation energy is the largest for $Al_{15}CoH_2$ and therefore, it is expected to be among the most stable species. Also the fragmentation energies for Al₃CoH, Al₈CoH₂, Al₁₄CoH, Al₁₄CoH₂, and Al₁₅CoH are next largest for all these channels, suggesting them to be other stable clusters. On the other hand the fragmentation energy for Al₁₃CoH₂ is 0.74 eV for $Al_{n-1}CoH_m$ +Al channel and it is close to the lowest values. The small clusters of Al₄CoH also have lower values.

Ling Guo (2014), Journal of Research in Nanotechnology, DOI: 10.5171/2014.850303

	Cluster	Al _{n-1} CoH _m +Al	$Al_{n-2}CoH_m + Al_2$	Al _{n-1} CoH _{m-1} +AlH
	(Al _n CoH _m)			
2b	Al ₂ CoH	2.14		1.34
2c	Al ₂ CoH ₂	1.52		1.85
3b	Al ₃ CoH	2.06	3.21	1.74
3d	Al ₃ CoH ₂	2.30	2.84	2.02
4b	Al ₄ CoH	1.21	2.29	1.62
4c	Al_4CoH_2	1.39	2.71	1.34
5b	Al ₅ CoH	2.19	2.42	1.42
5d	Al ₅ CoH ₂	2.07	2.47	2.20
6b	Al ₆ CoH	2.07	3.28	2.04
6c	Al ₆ CoH ₂	1.57	2.64	1.56
7b	Al ₇ CoH	2.12	3.20	1.82
7f	Al ₇ CoH ₂	2.28	2.85	1.78
8b	Al ₈ CoH	1.82	2.95	1.63
8d	Al ₈ CoH ₂	2.14	3.44	1.80
9b	Al ₉ CoH	1.83	2.67	1.39
9d	Al ₉ CoH ₂	1.70	2.85	1.68
10	Al ₁₀ CoH	1.97	2.82	1.60
b				
10	$Al_{10}CoH_2$	2.15	2.87	2.00
d				
11	Al11CoH	1.73	2.72	1.81
b		1.00	2.07	1.00
11 d	Al ₁₁ CoH ₂	1.80	2.97	1.83
12	Al ₁₂ CoH	2.37	3.12	1.71
b	AII2COII	2.37	5.12	1./ 1
	Al ₁₂ CoH ₂	2.75	3.57	2.86
13	Al ₁₃ CoH	2.00	3.39	1.87
b				
13c	Al ₁₃ CoH ₂	0.74	2.51	1.23
14	Al ₁₄ CoH	2.42	3.44	1.53
b				
14c	Al ₁₄ CoH ₂	3.78	3.54	3.01
15	Al ₁₅ CoH	2.29	3.73	1.62
b				
15c	Al ₁₅ CoH ₂	1.55	4.35	2.13

Table 3: Fragmentation energies of Al_nCoH_m clusters with the product Al_{n-p}CoH_{m-q}, p=1 and 2,and q=1. All the values mean the parent cluster has a larger binding energy than the sum ofthe BE of the products

Bonding nature

In order to understand the bonding nature of hydrogen on aluminum cobalt clusters, the bond lengths in both hydrogenated clusters and pure aluminum cobalt clusters are discussed. From Table 1 and 2, one finds that the Al-Co bond lengths increase generally as the size of the cluster increases. The Al-Co, Al-H and Co-H bond lengths for the top adsorption on Al_n Co clusters are in the range of 2.256-2.622, 1.599-2.052 Å and

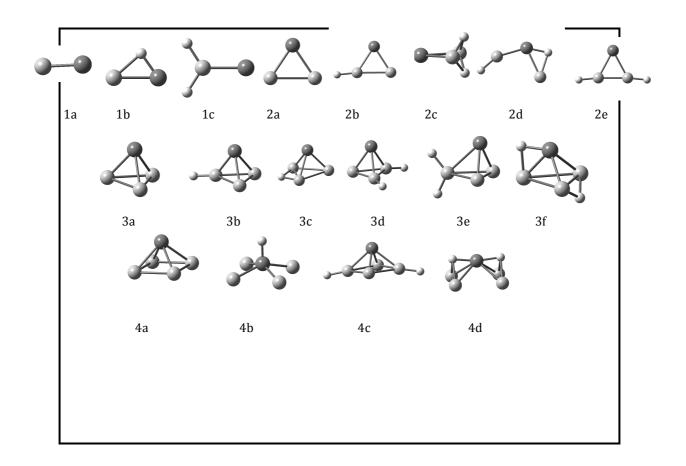
Ling Guo (2014), Journal of Research in Nanotechnology, DOI: 10.5171/2014.850303

1.505-1.740 Å, respectively. Thus, one can conclude that these bond lengths evolve very slowly with cluster size. In addition, the nearly constant value for Co-H and Al-H bond lengths on different clusters at specific adsorption sites suggests the similar nature of bonding of H in different clusters. From Table 2 and Fig. 1, one can also see that hydrogen would like to be onefold with the Al_n Co clusters.

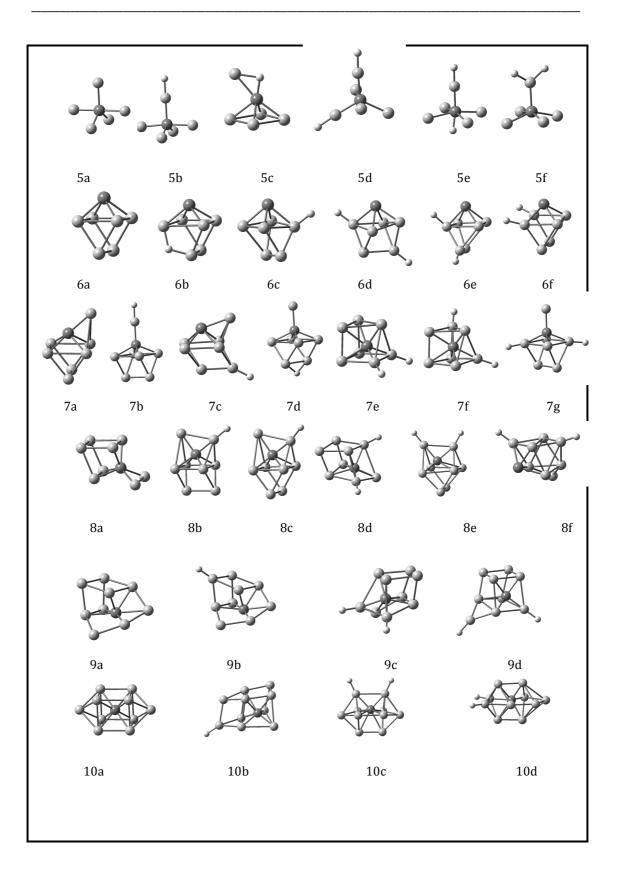
Summary

The result on hydrogen interaction with aluminum cobalt clusters has been presented. Hydrogen undergoes chemisorptions and interacts strongly with aluminum cobalt clusters. The Al-on top sites are the most stable chemisorptions site for one hydrogen adsorption in most Al_nCo clusters except for Al_nCo (n=1, 4, 6, and 11) cluster. Top on the neighboring Al and Al atoms ground-state structures of Al_nCo (n=2, 3, 5, 7, 9, 10, 12, 13,

14, 15) and top on the opposite Al and Al atoms ground-state structures of Al_nCo (n=4, 6, 8, 11) are found for two hydrogen adsorption on Al_nCo cluster. And there is a slight increase in the mean Al-Co bond lengths after H adsorption on the lowest-energy sites of the most AlCo clusters. In addition, the nearly constant value for Co-H and Al-H bond lengths on different clusters at specific adsorption sites suggests the similar nature of bonding of H in different clusters. In general, the binding energy of H and 2H are both found to decrease with a decrease in the cluster size. And the result shows that large binding energies of the hydrogen atoms and large highest occupied and lowest unoccupied molecular-orbital gaps for Al₃CoH, Al₁₅CoH and Al₁₄CoH₂ make these species behaving like magic clusters. The stability of these complexes is further suggesting being the stable clusters from the fragmentation energies.



Ling Guo (2014), Journal of Research in Nanotechnology, DOI: 10.5171/2014.850303



Ling Guo (2014), Journal of Research in Nanotechnology, DOI: 10.5171/2014.850303

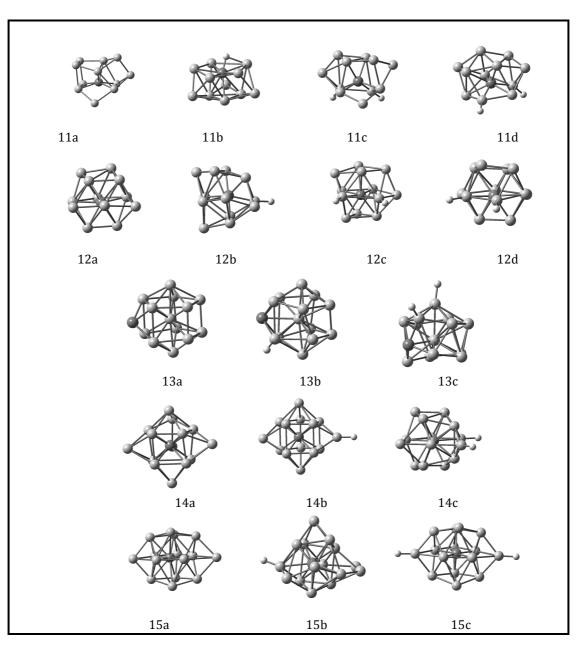


Fig.1 Relaxed structures of Al_nCoH_m (n=1-15; m=1, 2). Gray, black and white balls are used for Al, Co and H, respectively

Ling Guo (2014), Journal of Research in Nanotechnology, DOI: 10.5171/2014.850303

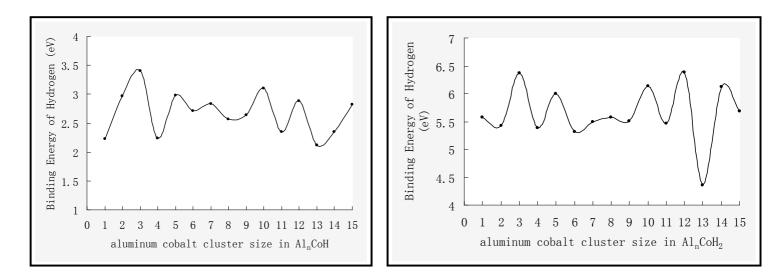


Figure2: Binding energies of H (left) and 2H (right) atoms on Al_nCo clusters

Acknowledgment

This work was financially supported by the National Natural Science Foundation of China (Grant No. 20603021), the Natural Science Shanxi Foundation of (Grant No 2013011009-6), the Youth Academic Leader of Shanxi, Undergraduate Training Programs for Innovation and Entrepreneurship of Shanxi Province (Grant No. 2013145) and Shanxi Normal University (SD2013CXCY-65,105088) Teaching and Reform Project of Shanxi Normal University (SD2013JGXM-51).

References

1. Andersonsmall, H. H. (1997) Particles and Inorganic Clusters, New York press.

2. Behm, J. M., Brugh, D. J. and Morse, M. D. (1994) "Spectroscopic analysis of the open 3d subshell transition metal aluminides: AlV, AlCr, and AlCo," *Journal of Chemical Physics*, 101 (8) 6487-6499.

3. Bond, G. C. (1987) Heterogeneous catalysis : principles and applications, Clarendon Press, Oxford, New York.

4. Chen, F. Y. and Johnston, R. L. (2008)

"Energetic, Electronic, and Thermal Effects on Structural Properties of Ag-Au Nanoalloys," *ACS NANO*, 2 (1) 165-171.

5. Guo, L. (2007) "Evolution of the electronic structure and properties of neutral and charged cobalt-doped aluminum clusters," *International Journal of Mass Spectrometry*, 268 (1) 8-15.

6. Guo, L. (2008) "The cobalt-doped aluminum Al_nCo (n = 8-16) and their anions: Structure, thermochemistry, and electron affinities," *Journal of Alloys and Compounds*, 466 (1-2) 463-470.

7. Khanna, S. N. and Jena, P. (1994) "Designing ionic solids from metallic clusters," *Chemical Physics Letters*, 219 (5) 479-483.

8. Knight, W. D., Clemenger, K, de Heer, W. A., Saunders, W. A., Chou, M. Y. and Cohen, M. L. (1984) "Electronic Shell Structure and Abundances of Sodium Clusters," *Physical Review Letters*, 52 (24) 2141-2143.

9. Koel, B. E. and Somorjai, G. A. (1985) Catalysis, Berlin press.

10. Laguna, A, Lasanta, T, Lopez-de-Luzuriaga, J. M., Monge, M, Naumov, P. and Olmos, M. E.

Ling Guo (2014), Journal of Research in Nanotechnology, DOI: 10.5171/2014.850303

(2010) "Combining Aurophilic Interactions and Halogen Bonding To Control the Luminescence from Bimetallic Gold-Silver Clusters," *Journal of the American Chemical Society*, 132 (2) 456-457.

11. Lahr, D. L. and Ceyer, S. T. (2006) "Catalyzed CO Oxidation at 70 K on an Extended Au/Ni Surface Alloy," *Journal of the American Chemical Society*, 128 (6) 1800-1801.

12. Lee, H. M., Ge, M, Sahu, B. R., Tarakeshwar, P. and Kim, K. S. (2003) "Geometrical and Electronic Structures of Gold, Silver, and Gold-Silver Binary Clusters: Origins of Ductility of Gold and Gold-Silver Alloy Formation," *Journal of Physical Chemistry B*, 107 (37) 9994-10005.

13. Lu, C, Kuang, X. Y., Lu, Z. W., Mao, A. J. and Ma, Y. M. (2011) "Determination of Structures, Stabilities, and Electronic Properties for Bimetallic Cesium-Doped Gold Clusters: A Density Functional Theory Study," *Journal of Physical Chemistry A*, 115, 9273-9281.

14. Menezes, W. J. C. and Knickelbein, M. B. (1991) "Bimetallic clusters of cobalt and aluminum: ionization potentials versus reactivity, and the importance of geometric structure," *Chemical Physics Letters*, 183 (5) 357-362.

15. Menezes, W. J. C., Knickelbein, M. B. (1993) "The evolution of electronic structure in Al_nCo_m ," *Zeitschrift für Physik D Atoms, Molecules and Clusters*, 26 (1) 322-324.

16. Nonose, S, Sone, Y, Onodera, K, Sudo, S. and Kaya, K. (1989) "Reactivity study of alloy clusters made of aluminum and some transition metals with hydrogen," *Chemical Physics Letters*, 164 (4) 427-432

17. Ouyang, Y. F., Wang, J. C., Hou, Y. H., Zhong, X. P., Du, Y. and Feng, Y. P. (2008) "First principle study of AlX, (X=3*d*,4*d*,5*d* elements and Lu) dimmer," *Journal of Chemical Physics*, 128 (7) 074305-1-6.

18. Passacantando, M, Ottaviano, L, D'Orazio, F, Lucari, F, Biase, M. D., Impellizzeri, G. and

Priolo, F. (2006) "Growth of ferromagnetic nanoparticles in a diluted magnetic semiconductor obtained by Mn^+ implantation on Ge single crystals," *Physical Review B*, 73 (19) 195207 (5).

19. Pramann, A, Nakajima, A. and Kaya, K. (2001) "Photoelectron spectroscopy of bimetallic aluminum cobalt cluster anions: Comparison of electronic structure and hydrogen chemisorption rates," *Journal of Chemical Physics*, 115 (12) 5404-5410.

20. Singh, A. K., Kumar, V. and Kawazoe, Y. J. (2005) "Thorium Encapsulated Caged Clusters of Germanium: Th@Gen, *n* =16, 18, and 20," *Journal of Physical Chemistry B*, 109 (32) 15187-15189

21. Tian, F. Y., Jing, Q. and Wang, Y. X. (2008) "Structure, stability, and magnetism of Sc_nAl (n=1-8,12) clusters: Density-functional theory investigations," *Physical Review A*, 77 (1) 013202 (8).

22. Zanti, G. and Peeters, D. (2010) "DFT Study of Bimetallic Palladium-Gold Clusters Pd_nAu_m of Low Nuclearities $(n + m \le 14)$," *Journal of Physical Chemistry A*, 114, 10345-10356.

23. Zhao, Y. R., Kuang, X. Y., Zheng, B. B., Li, Y. F. and Wang, S. J. (2011) "Equilibrium Geometries, Stabilities, and Electronic Properties of the Bimetallic M_2 -doped Au_n (M = Ag, Cu; n = 1-10) Clusters: Comparison with Pure Gold Clusters," *Journal of Physical Chemistry A*, 115, 569-576.

Ling Guo (2014), Journal of Research in Nanotechnology, DOI: 10.5171/2014.850303